

Session 1: Introduction

COMP2221: Functional programming

Lawrence Mitchell*

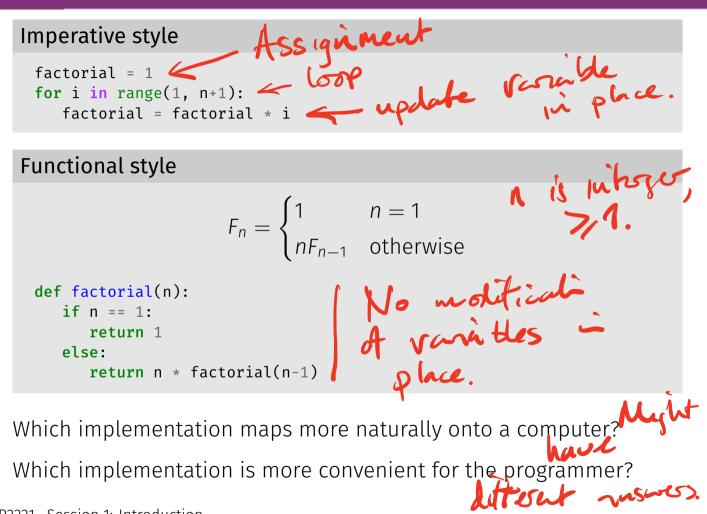
Haskell

*lawrence.mitchell@durham.ac.uk

- Functional programming: what is it?
- Course philosophy & organisation
- Why do we want programming languages anyway?
- Some taster examples

First practicals start this week. Problem sheets are hosted on the course webpage at https://teaching.wence.uk/comp2221.

A simple example, computing *n*!



As with most things, there are multiple opinions on precise definitions but broadly:

- A *style* of programming where the building block of computation is *application* of functions to arguments;
- \Rightarrow a functional language is one that supports and encourages programming in this style.

But isn't every programming language about functions and applying them to arguments?

Side effects

Definition (Side effect)

Modify some (internal/hidden) state as well as returning a value

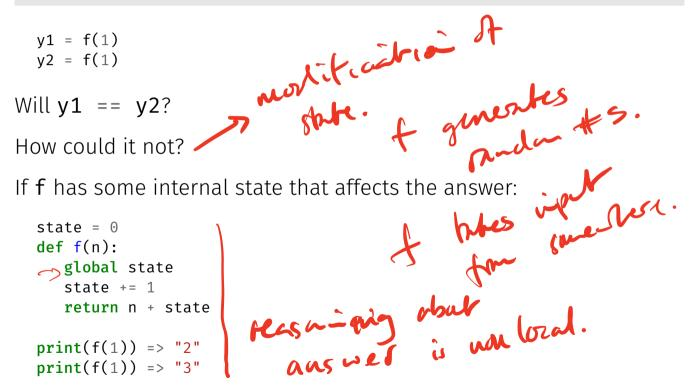
y1 = f(1) y2 = f(1) Will y1 == y2?

How could it not?

Side effects

Definition (Side effect)

Modify some (internal/hidden) state as well as returning a value



A functional approach

- Forbid variable assignment and side effects in the language.
 "Pure functional"
- ✓ Makes *reasoning* about code simpler (for humans and compilers).
- ★ A new programming *paradigm*: takes some time to get used to. Why not C/W/Python?
 - ✓ It is *possible* to write in a functional style in these languages...
 - **X** but the language does not enforce it.
 - ✗ Moreover, the language-level support is weak
 - In contrast, Haskell is a purely functional (side effects not allowed!), and built from scratch for functional programming

Kesch langunge for exploring

COMP2221-Session 1: Introduction

- *Understand* Haskell and functional applications and write your own code.
- \Rightarrow practice via practicals
 - Provide academic background: revealing underlying programming *paradigms*
 - Discuss pros and cons of the functional style (performance, correctness, ease of implementation, ...) in different application scenarios.
 - Talk about how functional style is useful in software engineering.
 - Link into related areas such as equational reasoning, automated proof systems, and parallel programming.

Building block summary

- Prerequisites: none
- Content
 - Look at toy problem from both a functional and imperative point of view
 - Define some basic terms; functional style, side effects, functional programming language
- Expected learning outcomes
 - student knows the definition of functional programming and side effects
 - student can *explain* side effects with some examples
 - student can *apply* definition of side effects to determine if some code fragment is side effectful

- Course follows (first half of) Graham Hutton's Haskell book, Programming in Haskell (2016)
- Slides for the first 10 chapters are available at http://www.cs.nott.ac.uk/~pszgmh/pih.html
- Course will make links with other material/programming languages (C#/C/Python) ⇒ seen in other submodules

Logistics: learning

Lectures

- 10 lectures
- Split into small(ish) pieces
- Learning outcomes on slides
- Typically start with brief recap at start of each lectures

Practicals / homework

- As well as theoretical aspects, programming requires practice
- Although not compulsory, the formative practical sessions are important: *do attend*
- · via Zoom (see ULTRA/course website for details). His week. In perchybrid for mert

Assessment

- By exam (no coursework)
- *knowledge* and *comprehension*: how do things work in Haskell, why do they work, ...

open book in sum

- *application*: what does some code do; can you write code to solve problem X...
- *evaluation*: what are the concepts; what properties does some solution have...
- Past papers available: last year's paper is a good guide, a sample paper will also be available.

Style of teaching

- Combination of slides and live coding
- Focus on theoretical underpinnings and concepts applied to design of software
- \Rightarrow help to understand where Haskell ideas are adopted elsewhere.
 - Not much focus on algorithmic complexity (not all non-CS students have seen it) \Rightarrow focus on elegant code instead.

Feedback/questions

- Discussion forum: https: //github.com/wenceorg/comp2221/discussions
- Happy to take them in live sessions
- Feedback form (anonymous submission allowed, but please do not abuse): see course webpage.

Why programming languages?

Pseudo machine-code

$$b = a + 3$$

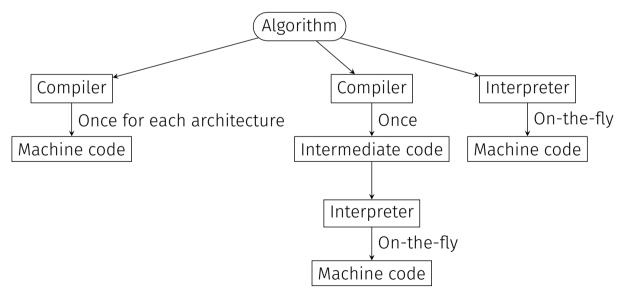
```
mov addr_a, reg1 ## Load address of a into a reg1
add 3, reg1, reg2 ## add 3 to reg1 and write into reg2
mov reg2, addr_b ## write reg2 to address of b.
```

Good enough in the 1950s

- ✓ *Explicit* about what is going on
- X Obfuscates algorithm from implementation
- ✗ Not portable
- **✗** Not easy to modify
- 🗶 Not succint

Programming languages

- Allow writing code to an *abstract* machine model
- A translator of some kind (perhaps a compiler) transforms this code into something that executes on some hardware
- \Rightarrow sometimes this "hardware" is a virtual machine (e.g. Python)
 - Some virtual machines are "hybrid": they do just-in-time compilation (e.g. V8 compiler in Chrome)



Programming languages

- Microarchitecture just reads an instruction stream
- Not easy to program complex algorithms in such a "language". C is arguably quite close PDP/11 see the thick
- \Rightarrow use abstractions leading to high level languages
 - Features driven by programming paradigm considerations, domain knowledge, wanting to target particular hardware, ...
 - Compiler or interpreter maps this language onto machine instructions
 - \cdot We therefore need a formal specification of the input
- \Rightarrow languages *define* the syntax and semantics of their input

Functional programming languages don't map directly onto current hardware. A Haskell interpreter (or compiler) thus maps from one paradigm to the other.

Haskell environment

Development environment

- GHC (Glasgow Haskell Compiler) can be used as an interpreter **ghci** and compiler **ghc**
- Available freely from www.haskell.org/download
- De-facto standard implementation
- Interpreter sufficient for this course

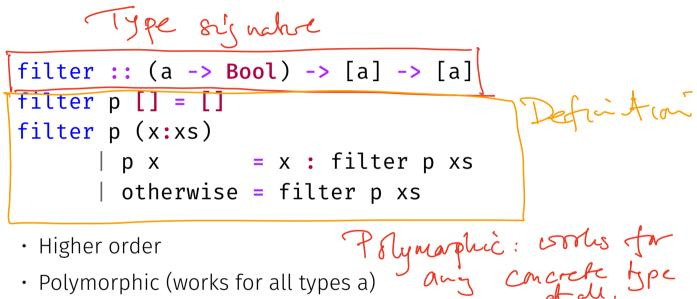
Standard library

- Ease of use of languages often determined by standard library
- Haskell has a large standard library, and is particularly strong manipulating lists
- We'll redo some of these things for practice purposes

Demo time

COMP2221—Session 1: Introduction

One slide example



- Function defined with recursion and pattern matching

•

Syntax and semantics

Definition (Syntax)

What are valid sentences (expressions) in a language?

Definition (Semantics)

What do these valid sentences (expressions) mean?

- Syntax prescribed by Haskell language standard
- Semantics of *primitive* code fragments also defined by standard
- Whole program semantics must be constructed by the reader

Keywords and white space

Certain character sequences have special meaning: keywords.

```
e.g. (Python) for, in, with, class, ....
```

White space is used to separate tokens. Some languages make white space have *meaning*. Haskell and Python are two such.

Comments

- Semantics of complex code fragments is given implicitly: *you* have to reconstruct it
- Code has to be written correctly for computers
- We can think about how to write it for humans to understand things
- Comments (or literate programming) can help

```
-- Compute the factorial of an integer
fac :: Int -> Int
{- Base case: 0! = 1
    Recursive case: n! = n (n-1)! -}
fac 0 = 1
fac n = n * fac (n - 1)
```

Building block summary

- Prerequisites: none
- Content
 - Defined syntax and semantics
 - Classified translation of language to executable into interpreted and compiled
 - Familiarity with Haskell whitespace/layout rules
 - Seen function application
 - Seen how to write comments
 - Seen how to run scripts
- Expected learning outcomes
 - student knows definition of interpreting and compiling a programming language
 - student can *explain* difference between syntax and semantics
 - student can *explain* whitespace rules in Haskell
 - student can *use* the Haskell interpreter to run small toy problems.
- Self-study
 - Work through the Lec01.hs live code to check you understand things.